CM-EZ-II In-Ceiling Speaker Technical Information for System Engineers



Specifications: CM-EZ-II

System Type	8-inch coaxial, open-ceiling, sealed (20-watt transformer for 25/70.7/100-volt or transformer bypass position)				
Impedance (nominal) ¹	8 ohm				
Sensitivity dB @ 2.83 V/1 m	87.5 dB				
Sensitivity dB @ 1W/1m ²	87.5 dB				
Frequency Response (- 3 dB) ³	73 Hz - 19 kHz				
Frequency Response (-10 dB) ³	54 Hz - 22 kHz				
Max. Program Power ⁴	80 W				
Max. Continuous Power RMS ⁵	40 W				
Max. Power SPL @ 1 m ⁶	103.5 dB				
Coverage Angle (-6 dB @ 2 kHz)	125°				
Coverage Angle (-6 dB @ 10 kHz)	55°				
Coverage Angle (averaged 2-10 kHz)	90°				
Directivity Factor (Q)	5.1 (averaged 100 Hz - 10 kHz); 5.5 (2 kHz)				
Directivity Index (DI) dB	5.9 dB (averaged 100 Hz - 10 kHz; 7.4 dB (2 kHz)				
Tap Selector	Six-position rotary switch with transformer bypass position				
Transducer - Low-Frequency Driver	203 mm (8.00 in.) polypropylene cone, butyl rubber surround				
Transducer - High-Frequency Driver	25 mm (1.00 in.) polypropylene dome tweeter				
Low-Frequency Voice Coil	25.4 mm (1.00 in.)				
Crossover Frequency	5.6 kHz				
Network Type: Low-Pass	6 dB per octave, 1st order				
Network Type: High-Pass	6 dB per octave, 1 st order				
Enclosure Material	Drawn steel backcan with ABS baffle				
Grille	Steel with powder-coat finish				
Inputs	18-gauge hard-wired leads				
Colors	Black or white				
Backcan Diameter	231.8 mm (9.13 in.)				
Backcan Height	190.5 mm (7.50 in.)				
Visible Diameter	273.1 mm (10.75 in.)				
Visible Height	5.1 mm (0.20 in.)				
Mounting Hole Diameter	247.7 mm (9.75 in.)				
Min / Max Ceiling Thickness	12.7 mm (0.50 in.) / 19.1 mm (0.75 in.)				
Weight	3.2 kg (7.0 lbs.)				
Shipping Weight	3.6 kg (7.9 lbs.)				
Packaging	One per box				
Included Accessories	Tile bridge, UL-listed flex conduit clamp, paint shield				
Optional Accessories	Pre-construction bracket (AC-CM-EZ-PCB), junction box (AC-CM-EZ-				
	JBOX)				
UL Approval	UL 1480 (UEAY)- and 2043-approved				
CE Approval	Approved				
RoHS	Approved				

¹ Impedance listed per IEC 60268-5 with a less than 80% the nominal impedance	minimum Transfe	Transformer Taps						
 ² 1 W 1 m sensitivity determined using non 	ninal 70.7 V	Output	100 V	Output	25 V	Output		
impedance	20 W	100.5 dB	20 W	100.5 dB	2.5 W	91.5 dB		
³ Frequency response measured in half or t as dictated by speaker mounting configured as dictated by speaker mounting configured		97.5 dB	10 W	97.5 dB	1.3 W	88.5 dB		
⁴ Max program power is 3 dB above max continuous power	5 W	94.5 dB	5 W	94.5 dB	0.63 W	85.5 dB		
⁵ Continuous power rating, EIA-426-B test	2.5 W	91.5 dB	2.5 W	91.5 dB				
⁶ Max output based on max continuous pov	wer 1.25 W	88.5 dB						



Key Features

Tile Bridge Included

- One 8 inch (203 mm) polypropylene cone with butyl rubber surround and one 1 inch (25 mm) polypropylene balanced dome tweeter with FerroFluid.
- Integrated backcan with 25/70.7/100-volt tap settings with transformer bypass position for ease of ordering, stocking and installation.
- Snap Cam four-point, spring-loaded mounting system for rapid installation.
- Quick-release mechanism for easy servicing.
- Adaptable to ceiling thicknesses ranging from 12.70 mm (0.5 in.) to 19.05 mm (0.75 in.).
- UL 1480 (UEAY) and 2043 approved.
- High-quality black or white paint finish. Custom colors optional.
- Included accessories: tile bridge, UL-listed flex conduit clamp, paint shield.
- Optional accessories: pre-construction bracket (AC-CM-EZ-PCB), junction box (AC-CM-EZ-JBOX).

Description

The CM-EZ-II is a two-way, blind-mount, in-ceiling speaker. The CM-EZ-II speaker design incorporates an 8-inch polypropylene driver with rubber surround and a 7.3 liter steel backcan for extended frequency response (54 Hz - 22 kHz, - 10 dB). SoundTube's integrated CM-EZ-II design includes unique and patented blind-mount Snap Cam installation technology and a 21-gauge steel tile bridge ensuring rapid and secure installation in any drop-tile ceiling. For easy ordering, stocking and installation, the CM-EZ-II comes with a six-position tap switch for 25-, 70.7- and 100-volt modes with transformer bypass position position.

Applications

Engineered for general background to foreground music and paging applications, the CM-EZ-II is ideal for medical facilities, retail stores, restaurants, airports, churches, conference centers and boardrooms.



Patented SoundTube Technologies

SoundTube Entertainment and the MSE Audio Group constantly develop new technologies which enhance audio product performance. SoundTube Entertainment innovations are protected by multiple U.S. and international patents, which explicitly cover SoundTube dome, enclosure and dispersion technologies. The MSE Audio Group actively defends its patents in order to protect SoundTube resellers and endusers.

Technical Data and Specification Tools

Technical Data

SoundTube Entertainment strives to provide complete and effective technical information and data to dealers, engineers and designers. All data are available from SoundTube Entertainment or at www.soundtube.com.

Technical data and downloads include:

EASETM data – 3-D polar plots.

EASE[™] Address – 2-D modeling for distributed systems

Autodesk® Revit® software

Tech Sheets – Technical information and architectural specs for system engineers

SoundTubeSPECTM – Proprietary speaker placement software

Acquisition and Verification

All data for SoundTube speakers are independently collected from and verified by NWAA Labs (www.nwaalabs. com) using their proprietary MACH testing system. All data are collected and analyzed according to ASTM, ISO and AES standards using EASERA, TEF and MLSSA. Full balloon data including both phase and magnitude is compiled into a variety of formats including EASE 4.x, GLL and CLF.

Architectural Specifications

The loudspeaker shall consist of a 203 mm (8.0 in.) low-frequency transducer and one 25 mm (1.0 in.) high-frequency transducer with a frequency dividing network installed in a sealed enclosure. The

low-frequency voice coil diameter shall be 25 mm (1.0 in.).

Performance specifications of a typical production unit shall be as follows: Useable frequency range shall extend from 54 Hz - 22 kHz (-10 dB). The speaker shall have a nominal impedance of 8 ohms. The loudspeaker shall be available with selectable 25/70.7/100-volt tap switch with transformer bypass position. The frequency-dividing network shall have a crossover frequency of 5.6 kHz. Rated power capacity of the components and network shall be at least 40 watts continuous (RMS).

The backcan dimensions shall be no more than 7.50 in. (190.5 mm) in height by 9.13 in. (231.8mm) in diameter. Visible dimensions shall be no more than .20 in. (5.1 mm) in height by 10.75 in. (273.1 mm) in diameter.

The backcan shall be constructed of plated steel with an ABS plastic bezel. The grille shall be constructed of powder-coated steel. The low-frequency transducer shall have a polypropylene cone material with butyl rubber surround. The high-frequency transducer shall be constructed of polypropylene material using a balanced-dome configuration.

Shipped complete with UL-listed flex conduit clamp, tile bridge, grille, cut-out template and paint shield, the integrated open-ceiling speaker is engineered for high performance and rapid installation in plenum spaces. The unit incorporates a secondary attachment bolt for added security and code satisfaction where required.

Installation for the speaker shall be by four-point blind-mount system using spring-loaded cams and a tile bridge. The speaker's spring-loaded cams are adaptable to stable surfaces including drop tile and sheetrock and can accomodate material thicknesses ranging from 12.70 mm (0.50 in.) to 19.05 mm (0.75 in.). For surfaces thicker than 15.87 mm (0.625 in.), proper installation requires removing the rubber feet on the cam mechanisms. A secondary attachment point has been included on the back of the unit. Refer to the installation instructions found at www.soundtube.com. Designed for both 25/70.7/100-volt or transformer bypass applications, the unit is factory preset to the 70.7 at 20 watts operating mode with a tap switch located on the backcan.

The system shall be the SoundTube CM-EZ-II for both low- and high-impedance applications.

SoundTube Entertainment

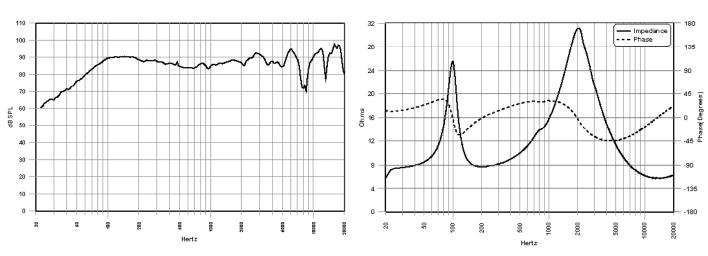
6430 Business Park Loop Road Park City, Utah 84098 Phone 435.647.9555 Fax 435.647.9666 Toll Free 800.647.TUBE www.soundtube.com

All SoundTube products come with a 5-year limited warranty.





Graphs and Plots



Frequency Response

Phase/Impedance Response

Vertical Beamwidth (-6 dB)

<u>2</u>0

Hertz

<u>6</u>

2000

5000

180

150

120

90

60

30

ο

8

- 3d B

-6d B -9d B

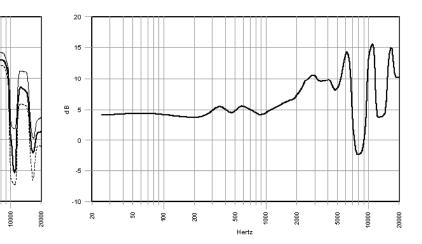
8

ģ

8

Degrees

Directivity Index (DI)

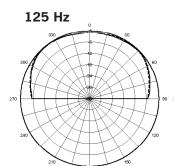


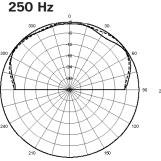
CM-EZ-II In-Ceiling Speaker Technical Information for System Engineers



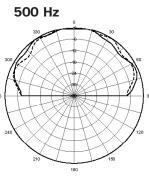
Polar Plots

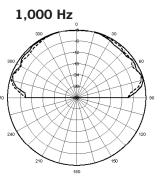
2,000 Hz





4,000 Hz





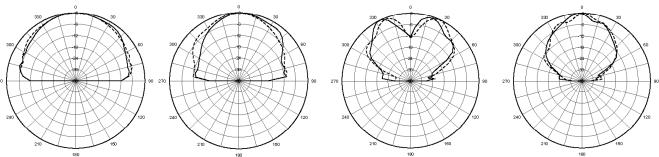
_ _ _ _

Horizontal

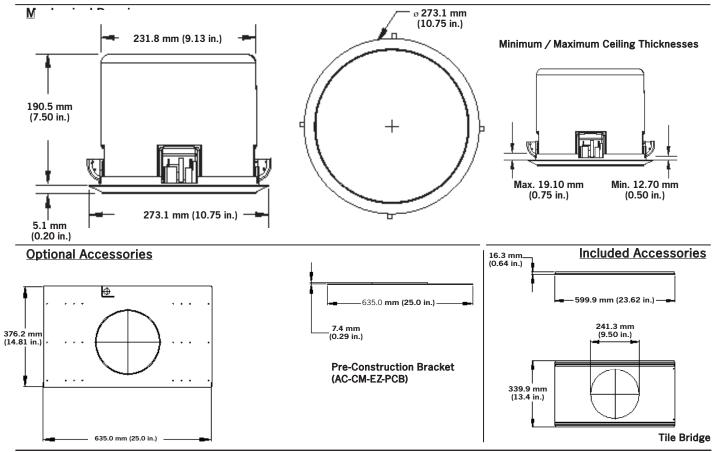
Vertical

8,000 Hz





Technical data, EASE[™] plots, SoundTubeSPEC[™] software and product downloads available at **www.soundtube.com**



SoundTube Entertainment manufactures a complete line of speakers for: **Open-Ceiling** • In-Ceiling • Surface-Mount • Outdoor • Sound-Focusing